How I Adopted Intravascular Imaging into My Practice

Sunil V. Rao MD



Disclosures

No Consulting RWI since March 2018

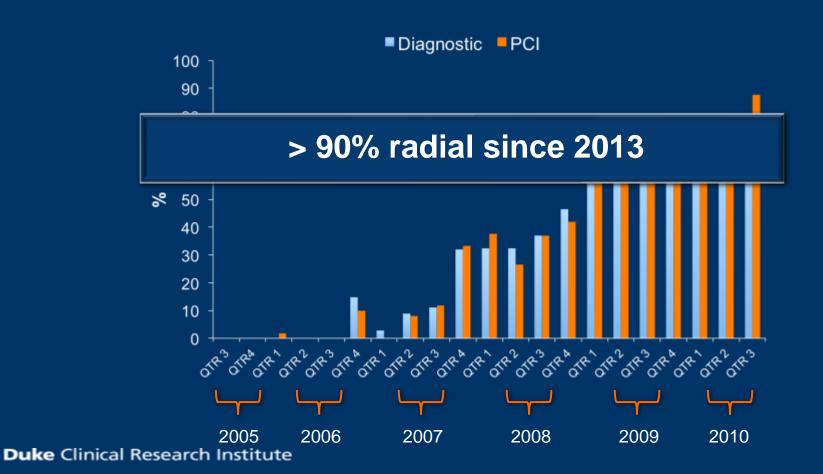
- "Slowness to change usually means fear of the new"
 - Philip Crosby

- "Change before you have to"
 - Jack Welch

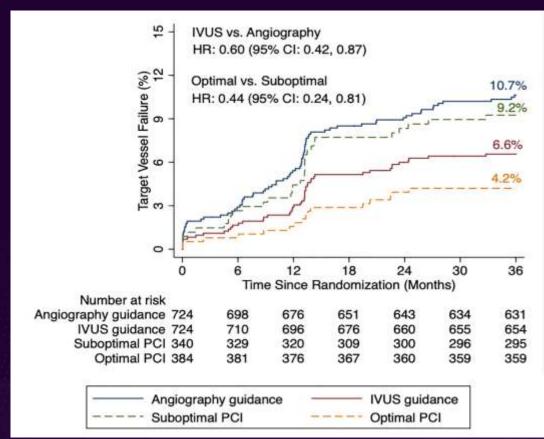
About me...

- Completed Fellowship 2004
- During fellowship:
 - A grand total of 2 transradial cases, only one successfully completed via radial access
 - A grand total of 1 case of IVUS
 - A grand total of ZERO FFR cases
- Joined Duke & Durham VAMC faculty 2004

Practice change #1: Conversion to Radial First



Three-year Clinical FU



CT CONNECT



...

Patient Resources

Media Center

MySCAI

Job Bank

Industry Partnerships

DONATE 🗾

MEMBER LOGIN

Membership

Education and Events

About Us

Clinical Practice

Publications

Government Relations

International Activities

Search

irch

HOME * NEWS * SCALISSUES POSITION STATEMENT ON THE PERFORMANCE OF PERCUTANEOUS CORONARY INTERVENTION IN AMBULATORY SURGICAL CENTERS

MAY 14TH 2020

SCAI Issues Position Statement on the Performance of Percutaneous Coronary Intervention in Ambulatory Surgical Centers

Press Release

Clinical Practice

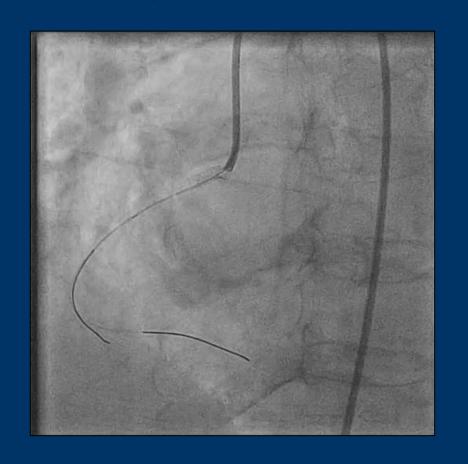




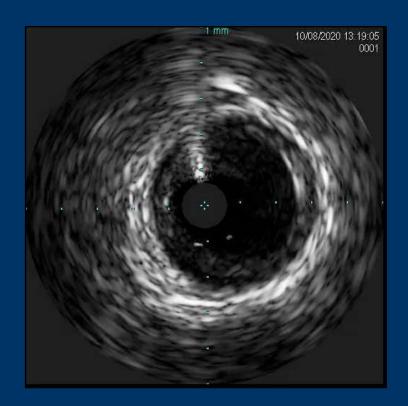


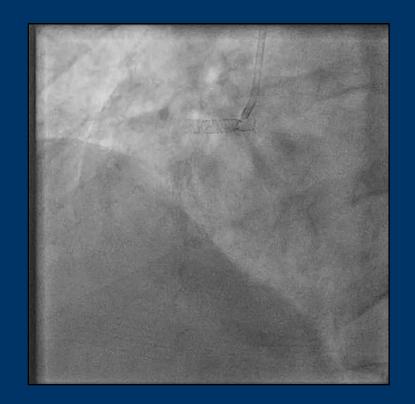
Practice change #2: Implementation of "optimized PCI"

- 84 yo admitted with NSTEMI
- Small radial and ulnar arteries by U/S
- U/S guided RFA approach
- Hx of PCI at OSH
 - 3.0 X 18 DES
- Stent protrusion into aorta
- Angio after predilation

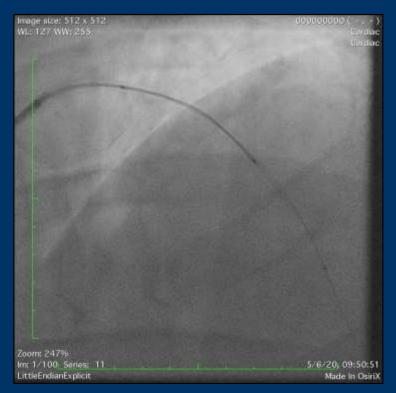


Practice change #2: Implementation of O-PCI



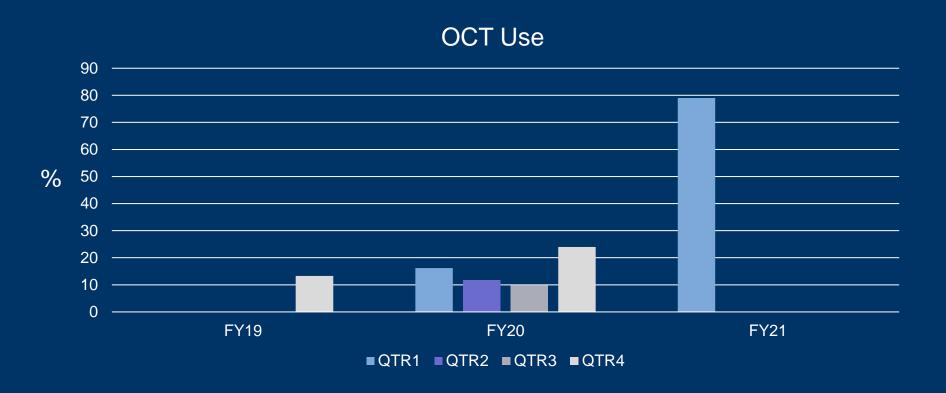


October 2019 – installation of OCT with co-registration





Growth of IC imaging at our institution




5 Contributors to adoption

- The data continues to evolve but appears to show better outcomes with IC imaging, especially in complex lesions
- Humility admit what you don't know and resolve to learn
- Technology integration of imaging into the workflow
- Education/Training leverage the community, train the cath lab staff
- Consistency consistency leads to proficiency

How O-PCI changed my practiceSummary

- Imaging-guided PCI is the evidence-based approach to coronary intervention
- Adoption requires commitment, training, and consistency
- Train yourself and the cath lab staff
- Don't ever finish a case with uncertainty



Thank you.

